

Buy it for looks. Buy it for life.®

There is more than 1 version of this model. Page down to identify the version you have.

## **DESCRIPTION**

- Metal construction with chrome plated finish
- Maximum deck thickness after rough-in 2-1/8" (54mm)
- The tub fill spout is a slip fit design and the supplies are 1/2" copper tubing

## **OPERATION**

- Acrylic knob style handles with hot and cold color Indicators
- Rotate either handle counterclockwise to open clockwise to close

#### **FLOW**

- 1248 cartridge design
- Designed to deliver 18 gpm at 40 psi

## **CARTRIDGE**

• Nonmetallic and stainless steel materials

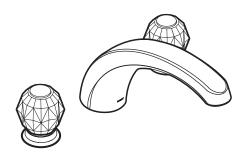
## **STANDARDS**

 Designed and manufactured to comply with the applicable requirements of: CSA B-125 and ASME A112.18.1M and all applicable requirements referenced therein

### WARRANTY

- Lifetime limited warranty against leaks, drips and finish defects to the original consumer purchaser
- 5 year warranty if used in commercial installations

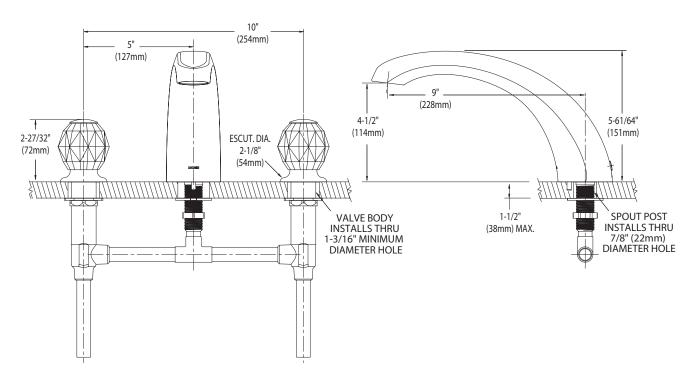
# Specifications



## CHATEAU° Two-Handle Roman Tub Valve and Trim

**Model:** 6980

**Discontinued Models: 6980A, 6980P** 



NOTE: THE INSTALLATION SHOWN IS FOR TILE DECKS, THIS VALVE WILL ALSO FIT STEEL, CAST IRON OR PLASTIC DECKS

## **CRITICAL DIMENSIONS**

(DO NOT SCALE)

FOR MORE INFORMATION CALL: 1-800-BUY-MOEN

www.moen.com



Buy it for looks. Buy it for life.®

## **DESCRIPTION**

- Metal construction with a chrome plated, decorative antique brass or LifeShine\* polished brass finish
- Designed to be installed on built-up decks or on finished surfaces up to 1-1/2" (38mm) thick.
- The tub fill spout is a slip fit design and the supplies are 1/2" copper tubing.

## **OPERATION**

- Acrylic knob style handles
- Rotate either handle counterclockwise to open (clockwise to close).

#### **FLOW**

• Designed to deliver 18 gpm at 40 psi.

## **CARTRIDGE**

· Nonmetallic and stainless steel materials

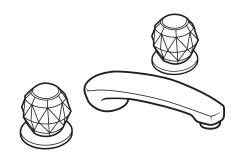
#### **STANDARDS**

 Designed and manufactured to comply with the applicable requirements of: CSA B-125 and ASME A112.18.1M and all applicable requirements referenced therein

### WARRANTY

- Lifetime limited warranty against leaks, drips and finish defects to the original consumer purchaser
- 5 year warranty if used in commercial installations

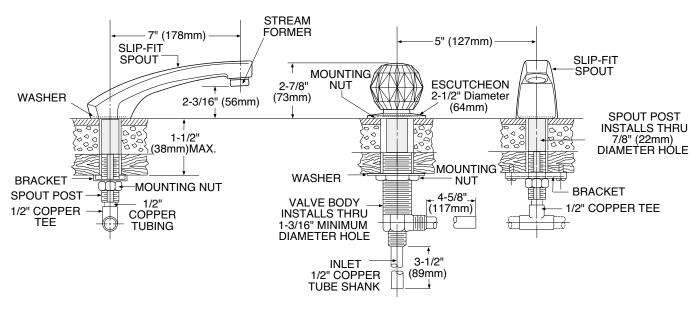
## Specifications



# CHATEAU° Two-Handle Roman Tub Valve and Trim

Model: 6980

**Discontinued Models: 6980A, 6980P** 



NOTE: THE INSTALLATION SHOWN IS FOR TILE DECKS, THIS VALVE WILL ALSO FIT STEEL, CAST IRON OR PLASTIC DECKS

## **CRITICAL DIMENSIONS**

(DO NOT SCALE)

FOR MORE INFORMATION CALL: 1-800-BUY-MOEN

www.moen.com