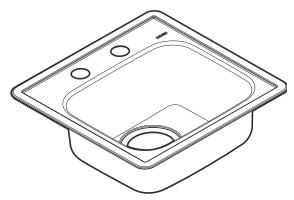


# **Specifications**



Model Number	Faucet Holes	Depth- Inches	Drain Placement	Drain Size	Model Specified
G224562	2	5	Center	3.5"	
G2245622	2	5	Center	2"	

#### SINK DESCRIPTION

- · 2200 Series single bowl drop-in sink
- · 22 gauge stainless steel, Matte finish
- · Center drain, 2 faucet holes as indicated
- · Integrated mounting system, hardware included
- Includes SoundShield sound absorbing system

## **CUT OUT DIMENSIONS**

• 14 3/8" x 14 3/8" with 3/8" corner radius. Tolerance of plus or minus 1/16" is acceptable

#### **STANDARDS**

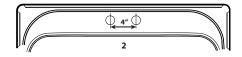
 Third party certified by IAPMO to meet ASME A112.19.3 and all applicable specifications referenced therein

#### **WARRANTY**

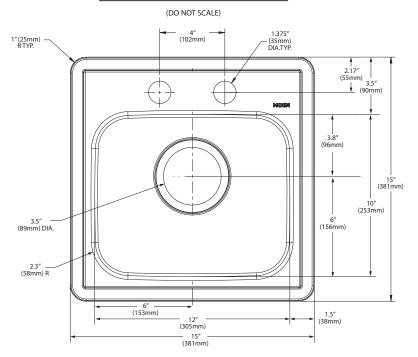
 Limited lifetime warranty against material or manufacturing defects to the original consumer purchaser

# **Faucet Hole Configurations**

1-3/8" (35mm) diameter faucet holes 4" (102mm) Center

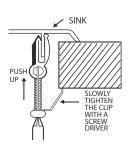


# **CRITICAL DIMENSIONS**





## **Installation Detail**



02/13/2014 SPC13859 5000014 Palescal 01 FOR MORE INFORMATION CALL: 1-800-BUY-MOEN

www.moen.com