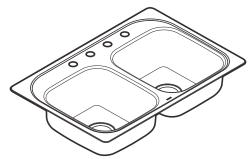


Buy it for looks. Buy it for life.®



SINK DESCRIPTION

- · 2200 Series double bowl drop-in sink
- · 22 gauge stainless steel, Matte finish
- · Center or rear drain, 1 to 4 faucet holes as indicated
- · Integrated mounting system, hardware included
- Hardware can accomodate up to 1-1/8" counter thickness
- Includes SoundShield sound absorbing system

### **CUT OUT DIMENSIONS**

 32 3/8" x 21 3/8" with 3/8" corner radius. Tolerance of plus or minus 1/16" is acceptable

### **STANDARDS**

- Third party certified by IAPMO to meet ASME A112.19.3 and all applicable specifications referenced therein
- Rear drain configurations compliant with ADA installation requirements

## WARRANTY

 Limited lifetime warranty against material or manufacturing defects to the original consumer purchaser

# G222174B 4 6.5 Rear 1 G222154 4 7 Center 1

Drain

**Placement** 

Center

Center

Center

Center

Center

Rear

Rear

Depth-

Inches

6.5

6.5

6.5

6.5

6.5

6.5

6.5

**Faucet** 

Holes

3

4

3

4

3

Model

Number

G222171

G222173

G222174

BG222173

BG222174

G222171B

G222173B

Faucet Hole Configurations
1-3/8" (35mm) diameter faucet holes
4" (102mm) Center

**Specifications** 

Quantity

1

1

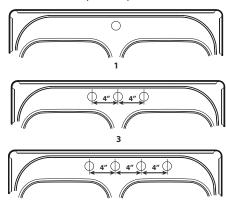
25

25

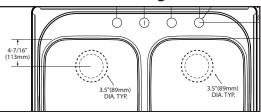
1

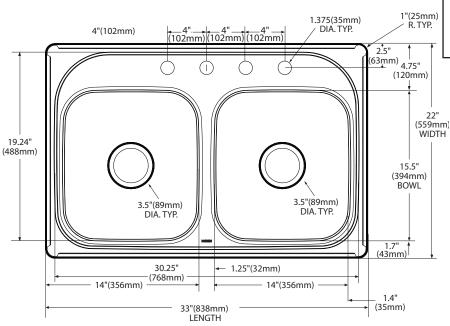
Model

Specified



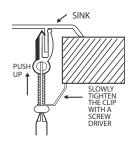
# **Rear Drain Configuration**





CRITICAL DIMENSIONS
(DO NOT SCALE)





FOR MORE INFORMATION CALL: 1-800-BUY-MOEN